

OAK RIDGE NATIONAL LABORATORY

MARTIN MARIETTA

Calculated Neutron-Induced Cross Sections for ⁵³Cr from 1 to 20 MeV

K. Shibata

D. M. Hetrick

OPERATED BY
MARTIN MARIETTA ENERGY SYSTEMS, INC.
FOR THE UNITED STATES
DEPARTMENT OF ENERGY

Printed in the United States of America. Available from National Technical Information Service U.S. Department of Commerce 5285 Port Royal Road, Springfield, Virginia 22161 NTIS price codes—Printed Copy: A03; Microfiche A01

This report was prepared as an account of work sponsored by an agency of the United States Government. Neither the United States Government nor any agency thereof, nor any of their employees, makes any warranty, express or implied, or assumes any legal liability or responsibility for the accuracy, completeness, or usefulness of any information, apparatus, product, or process disclosed, or represents that its use would not infringe privately owned rights. Reference herein to any specific commercial product, process, or service by trade name, trademark, manufacturer, or otherwise, does not necessarily constitute or imply its endorsement, recommendation, or favoring by the United States Government or any agency thereof. The views and opinions of authors expressed herein do not necessarily state or reflect those of the United States Government or any agency thereof.

Engineering Physics and Mathematics Division

CALCULATED NEUTRON-INDUCED CROSS SECTIONS FOR ⁵³Cr FROM 1 TO 20 MeV*

K. Shibata** and D. M. Hetrick***

Manuscript Completed — April 1, 1987

Date Published — May 1987

NOTICE This document contains information of a preliminary nature. It is subject to revision or correction and therefore does not represent a final report.

- *This work was performed under the cooperative program between the U.S. Department of Energy and the Japan Atomic Energy Research Institute in the area of nuclear physics.
 - **Visitor on assignment from Japan Atomic Energy Research Institute, Japan
 - ***Computing and Telecommunications Division

Prepared for the Office of Basic Energy Sciences

Prepared by the
OAK RIDGE NATIONAL LABORATORY
Oak Ridge, Tennessee 37831
operated by
MARTIN MARIETTA ENERGY SYSTEMS, INC.
for the
U.S. DEPARTMENT OF ENERGY
under contract DE-AC05-84OR21400

CONTENTS

Abstract	1
1. Introduction	1
2. Parameters Used in the Calculation 2.1 Discrete Levels and Level Density 2.2 Optical-Model Potentials 2.3 Direct Interaction 2.4 Giant-Dipole Resonance 2.5 (n,d), (n,t), and (n, He) Reactions	1 2 8 8
3. Calculated Results	10
4. Summary	21
Acknowledgements	26
References	26

CALCULATED NEUTRON-INDUCED CROSS SECTIONS FOR ⁵³Cr FROM 1 TO 20 MeV

K. Shibata and D. M. Hetrick

ABSTRACT

Neutron-induced cross sections of 53 Cr have been calculated in the energy regions from 1 to 20 MeV. The quantities obtained are the cross sections for the reactions $(n,n'\gamma)$, (n,2n), (n,np), $(n,n\alpha)$, $(n,n\alpha)$, as well as the spectra of emitted neutrons, protons, alpha particles, and gamma rays. The precompound process was included above 5 MeV in addition to the compound process. For the inelastic scattering, the contribution of the direct interaction was calculated with DWBA.

1. INTRODUCTION

Knowledge of ⁵³Cr data is essential for evaluation of natural chromium data since the natural abundance of the isotope is 9.5%. However, experimental data on ⁵³Cr are very scarce. Thus theoretical calculations play an important role in the evaluation. In the present work, neutron cross sections of ⁵³Cr were calculated on the basis of the statistical model including precompound effects. The direct-interaction process was included for the inelastic scattering. The incident neutron energy covers the range of 1 to 20 MeV.

Two nuclear model codes were used to calculate the neutron cross sections. The statistical model code TNG^1 gave the cross sections for the reactions $(n,n'\gamma)$, (n,2n), (n,np), (n,np), $(n,p\gamma)$, (n,pn), (n,pn), (n,pn), (n,pn), (n,np), (n,np), and (n,n') reaction were also calculated with the TNG code. The direct-interaction cross sections for the inelastic scattering were obtained by using the DWUCK code.² The angular distribution for the (n,n') reaction was generated by summing up the results of the statistical-model and direct-interaction calculations.

This report describes the details of the ⁵³Cr evaluation. In Section 2 the parameters used in the calculation are discussed. The calculated results are given in Section 3 and compared with available experimental data. A short summary is given in Section 4.

2. PARAMETERS USED IN THE CALCULATION

2.1 DISCRETE LEVELS AND LEVEL DENSITY

The statistical-model calculation was performed on the following reactions: $^{53}\text{Cr}(n,n\gamma)^{53}\text{Cr}, ^{53}\text{Cr}(n,np)^{52}\text{Cr}, ^{53}\text{Cr}(n,np)^{52}\text{V}, ^{53}\text{Cr}(n,n\alpha)^{49}\text{Ti}, ^{53}\text{Cr}(n,p\gamma)^{53}\text{V}, ^{53}\text{Cr}(n,pn)^{52}\text{V}, ^{53}\text{Cr}(n,n\alpha)^{50}\text{Ti}, ^{53}\text{Cr}(n,n\alpha)^{49}\text{Ti}, \text{ and } ^{53}\text{Cr}(n,n\gamma)^{54}\text{Cr}.$ The Q-values of the above reactions are given in Table 1 together with those of the $(n,d), (n,t), \text{ and } (n,^3\text{He})$ reactions. In the TNG calculation, input for the discrete levels and level-density parameters of seven nuclei (i.e., $^{54}\text{Cr}, ^{53}\text{Cr}, ^{52}\text{Cr}, ^{53}\text{V}, ^{52}\text{V}, ^{50}\text{Ti}, \text{ and } ^{49}\text{Ti})$ are required.

Table 1. Reaction Q-values

Reaction	Q-value (MeV)
53 Cr $(n,2n)^{52}$ Cr	-7.940
53 Cr $(n,np)^{52}$ V	-11.134
53 Cr $(n,n\alpha)^{49}$ Ti	-9.151
53 Cr $(n,p)^{53}$ V	-2.640
53 Cr $(n,\alpha)^{50}$ Ti	1.794
53 Cr $(n,\gamma)^{54}$ Cr	9.719
53 Cr(<i>n</i> , <i>d</i>) 52 V	-8.911
53 Cr $(n,t)^{51}$ V	-9.965
53 Cr(n , 3 He) 51 Ti	-12.412

The discrete levels and gamma-ray branching ratios used in the calculation are given in Tables 2 through 8. Most of the levels were taken from the Table of Isotopes (7th ed.)³ in order to be consistent with the ⁵²Cr evaluation by Hetrick et al.⁴ For ⁵⁴Cr and ⁵³V, the recent measurements of Watson et al.⁵ and Mateja et al.⁶ were also taken into account. The gamma-ray branching ratios were taken from the Table of Isotopes (7th ed.)³ and the Nuclear Data Sheets.⁷ The branching ratios for primary gamma rays from ⁵⁴Cr are needed to calculate the capture gamma-ray spectrum and are presented in Table 9.

Concerning the level density, the composite formula of Gilbert and Cameron⁸ was used throughout. The quantities a and Δ were taken from their tables except those of 53 Cr and 52 Cr. The parameters E_o and T of the constant-temperature formula and the matching energy E_x were adjusted so as to match the cumulative discrete levels of each nucleus. The parameter a for 53 Cr was obtained by taking account of the observed s-wave resonance spacing given by Mughabghab et al., 9 while that for 52 Cr was adjusted to reproduce the measured neutron spectra from the $n + ^{52}$ Cr reaction. For the spin cut-off factor, we used the following expression given by Facchini and Saetta-Menichella: 10

$$\sigma^2 = ct = 0.146 \ aA^{2/3}t$$

where A is the mass number and t is the nuclear temperature. The parameters are listed in Table 10.

2.2 OPTICAL-MODEL POTENTIALS

For the optical-model potentials, we adopted the same parameters as used in the ⁵²Cr evaluation.

For neutrons, we used Wilmore and Hodgson's parameters:11

$$V_R = 47.01 - 0.267E_L - 0.0018E_L^2$$
 (MeV)
 $W_S = 9.52 - 0.053E_L$ (MeV)
 $r_R = 1.322 - 7.6 \times 10^{-4}A + 4 \times 10^{-6}A^2 - 8 \times 10^{-9}A^3$ (fm)
 $r_S = 1.266 - 3.7 \times 10^{-4}A + 2.0 \times 10^{-6}A^2 - 4 \times 10^{-9}A^3$ (fm)
 $a_R = 0.66$ (fm)
 $a_S = 0.48$ (fm)

Table 2. Discrete levels and gamma-ray branching ratios of ⁵⁴Cr

37			Branching ratios to state N				
<i>N</i> 	E (MeV)	$J\pi$	1	2	3		
1	0.0	0 +					
2	0.835	2 +	1.0				
3	1.824	4 +		1.0			
4	2.620	2 +	0.04	0.96			
5	2.829	0 +		1.0			
6	3.074	2 +		1.0			
7	3.160	2 +		0.47	0.53		
8	3.220	6 +			1.0		
9	3.393	2 +		1.0			
10	3.437	2 +		1.0			
11	3.510	2 +		1.0			
12	3.660	4 +			1.0		
13	3.720	1 +	1.0				

Table 3. Discrete levels and gamma-ray branching ratios of ⁵³Cr

37	E	7			Branc	hing rat	ios to s	state N			
<i>N</i>	E (MeV)	$J\pi$	1	2	3	4	5	6	7	8	9
1	0.0	3/2 —									
2	0.564	1/2 -	1.0								
3	1.006	5/2 —	1.0								
4	1.290	7/2 —	0.91		0.09						
5	1.537	7/2 —	0.11		0.57	0.32					
6	1.974	5/2 —	0.85			0.15					
7	2.172	11/2 -				1.0					
8	2.233	9/2 -					1.0				
9	2.321	3/2 -	1.0								
10	2.453	5/2 —			0.60	0.40					
11	2.657	5/2 —			0.72	0.28					
12	2.670	1/2 -	0.60	0.40							
13	2.707	5/2 —									1.0
14	2.708	3/2 -	0.11	0.46	0.29			0.14			

Table 4. Discrete levels and gamma-ray branching ratios of 52Cr

N 7					Brancl	anching ratios to state N					
<i>N</i>	E (MeV)	$J\pi$	1	2	3	4	5	6	7	8	9
1	0.0	0 +							ž		
2	1.434	2 +	1.0								
3	2.370	4 +		1.0							
4	2.647	0 +		1.0							
5	2.768	4 +		0.99	0.01						
6	2.965	2 +		1.0							
7	3.114	6 +			0.99		0.01				
8	3.162	2 +	0.13	0.87							
9	3.415	4 +		0.07	0.14		0.79				
10	3.472	3 +		0.22			0.78				
11	3.616	5 +			0.54		0.42		0.03		0.01
12	3.772	2 +	0.20	0.80							
13	4.563	3 -		1.0							
14	4.640	4 +			1.0						

Table 5. Discrete levels and gamma-ray branching ratios of $^{53}\mathrm{V}$

	_		Bran	ching ra	tios to st	ate N
<i>N</i>	E (MeV)	$J\pi$	1	2	3	4
1	0.0	7/2 —				
2	0.128	5/2 -	1.0			
3	0.228	3/2 -	1.0			
4	1.090	11/2 -	1.0			
5	1.265	9/2 -	0.63	0.28		0.09
6	1.550	5/2 -		0.66	0.34	
7	1.652	9/2 -	1.0			
8	1.856	7/2 —		1.0		
9	1.904	3/2 -	0.30	0.10	0.60	
10	1.958	3/2 -			1.0	
11	2.084	3/2 -		0.52	0.48	

Table 6. Discrete levels and gamma-ray branching ratios of ⁵²V

				Branc	hing rat	ios to s	tate N	
<i>N</i>	E (MeV)	$J\pi$	1	2	3	4	5	6
1	0.0	3 +						
2	0.017	2 +	1.0					
3	0.023	5 +	1.0					
4	0.142	1 +		1.0				
5	0.148	4 +	0.15		0.85			
6	0.437	2 +	0.49	0.30		0.21		
7	0.794	3 +					0.99	0.01
8	0.846	4 +	0.83				0.17	

Table 7. Discrete levels and gamma-ray branching ratios of ⁵⁰Ti

N	E	$J\pi$	Branchi	ng ratios to	state A
	(MeV)	<i>J</i> π	1	2	3
1	0.0	0 +			
2	1.555	2 +	1.0		
3	2.675	4 +		1.0	
4	3.200	6 +			1.0
5	3.770	2 +	0.5	0.5	
6	3.870	0 +		1.0	
7	4.160	4 +			1.0
8	4.179	2 +		1.0	

Table 8. Discrete levels and gamma-ray branching ratios of ⁴⁹Ti

	-	•	Branching r	atios to state N
<i>N</i>	E (MeV)	$J\pi$	1	2
1	0.0	7/2 —		*
2	1.382	3/2 -	1.0	
3	1.542	11/2 -	1.0	
4	1.585	3/2 -	1.0	
5	1.623	9/2 -	1.0	
6	1.723	1/2 -		1.0
7	1.762	5/2 -	1.0	

Table 9. Branching ratios for primary gamma rays from the (n,γ) reaction

Final-state energy (MeV)	Branching ratio
0.0	0.15
0.835	0.46
2.620	0.08
2.829	0.02
3.074	0.10
3.437	0.02
3.720	0.04

Table 10. Level-density parameters

Residual Nuclei	T (MeV)	E_o (MeV)	a (MeV ⁻¹)	Δ (MeV)	c	E _c (MeV)	E _x (MeV)
⁵⁴ Cr	1.279	0.4011	6.950	2.62	14.497	3.73	9.627
⁵³ Cr	1.332	-0.789	6.500	1.35	13.39	2.772	8.306
⁵² Cr	1.433	0.1997	6.154	2.65	12.52	3.700	10.390
^{53}V	1.194	-0.556	7.200	1.27	14.83	2.360	7.433
^{52}V	1.255	-1.805	6.750	0.0	13.73	0.881	6.309
⁵⁰ Ti	1.229	1.560	6.591	3.03	13.06	4.190	8.701
⁴⁹ Ti	1.267	-0.2899	6.850	1.73	13.39	2.262	8.375

T = nuclear temperature

where E_L is the energy in the laboratory system and A is the mass number.

For protons, the parameters of Becchetti and Greenlees¹² were employed:

$$V_R = 54.0 - 0.32E_L + 0.4Z/A^{1/3} + 24.0(N-Z)/A$$
 (MeV)
 $W_S = 11.8 - 0.25E_L + 12.0(N-Z)A$ (MeV)
 $W_V = 0.22E_L - 2.7$ (MeV)
 $r_R = 1.17$ (fm)
 $r_S = r_V = 1.32$ (fm)
 $r_C = 1.25$ (fm)
 $a_R = 0.75$ (fm)
 $a_S = a_V = 0.51 + 0.7(N-Z)/A$ (fm)

where Z is the atomic number and N = A - Z.

For alpha particles, the parameters of Huizenga and Igo¹³ were employed:

$$V_R = 50.0$$

 $W_V = 5.7 + 0.087A$
 $r_R = r_V = 1.17 + 1.77A^{1/3}$
 $r_C = 1.17$
 $a_R = a_V = 0.576$

where W_{ν} is based on a linear fit to the data given in Table 1 of Ref. 13.

 E_o = parameter for matching lower energy level density to the higher one

 $a = \pi^2 g/6$ (g = density of uniformly spaced single particle states)

 $[\]Delta$ = pairing energy correction σ^2 = spin cut-off diameter = $2c \sqrt{(E - \Delta)/a}$ where E is the excitation energy

 $E_c = \text{continuum cut-off}$

 $E_x =$ tangency point.

2.3 DIRECT INTERACTION

The contribution of the direct interaction to the inelastic scattering was calculated with the DWUCK² code. In the calculation, the deformation parameter β_2 was required to obtain the absolute cross sections. The values of β_2 's themselves were not available; thus, they were estimated from quadrupole transition probabilities B(E2) which can be determined experimentally.

The probability B(E2) is expressed¹⁴ as a function of β_2 by

$$B(E2) = \frac{9}{16\pi^2} \beta_2^2 \frac{Z^2 e^2 R^4}{5} ,$$

where R is a nuclear radius and e is the charge unit. For 53 Cr the deformation parameter β_2 is given by

$$\beta_2 = 1.4877[B(E2)]^{1/2}$$

The values of B(E2)'s were obtained from the compilation of Auble⁷ for six levels of ⁵³Cr. The deduced β_2 values are presented in Table 11, together with β'_2 values which are used for input to DWUCK. The quantity β'_2 includes the statistical factor and is used for odd-A nuclei. It is related to β_2 by 15

Table 11. Deformation parameters of ⁵³Cr levels

E (MeV)	J*	L	eta_2^2	β'_2^2
0.564	1/2 —	2	0.0239	0.00239
1.006	5/2 —	2	0.0215	0.00645
1.290	7/2 —	2	0.0558	0.02232
1.537	7/2 —	2	0.0055	0.00220
1.974	5/2 -	2	0.0431	0.01293
2.321	3/2 -	0	0.0328	0.03280

$$\beta_2^2 = \frac{2J_f + 1}{(2J_f + 1)(2L + 1)} \beta_2^2$$
,

where J_i is the spin of the target, J_f is the spin of the residual nucleus, and L is the transferred orbital angular momentum.

The calculated cross sections are shown in Fig. 1. The direct process was also taken into account for angular distributions of neutrons from the (n,n') reaction.

2.4 GIANT-DIPOLE RESONANCE

The gamma-ray transmission coefficient was calculated with the giant dipole model. The absorption cross section for giant dipole resonance was assumed to have a Lorentzian shape, i.e.,

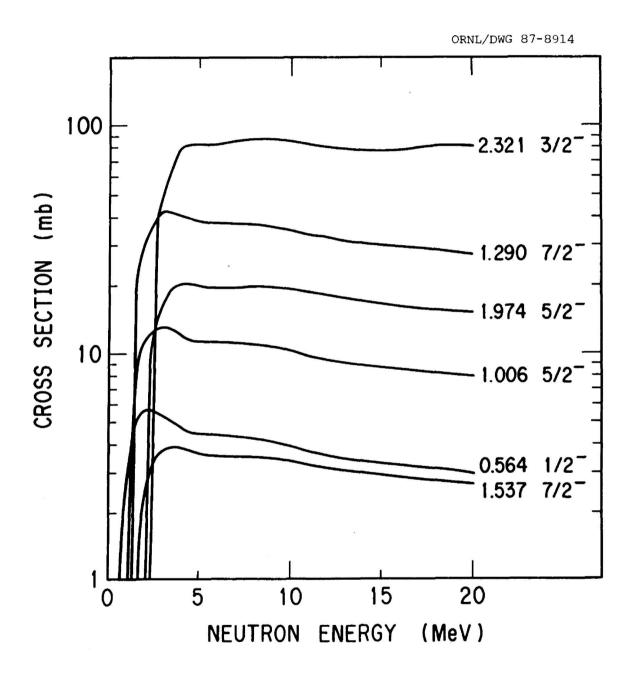


Fig. 1. Calculated direct inelastic scattering cross sections of ⁵³Cr.

$$\sigma^{EI}(E_{\gamma}) = \sigma_m \frac{E_{\gamma}^2 \Gamma^2}{(E_{\gamma}^2 - E_m^2)^2 + E_{\gamma}^2 \Gamma^2} ,$$

where E_{γ} is the gamma-ray energy. The symbols E_m , σ_m , and Γ are the resonance energy, peak cross section, and full width at half maximum, respectively. Empirical formulas were used to determine values of σ_m , E_m , and Γ :

$$\sigma_m = 168 \ NZ/(\pi A\Gamma)$$
 (mb)
 $E_m = 163 \ (NZ)^{1/2}/A^{4/3}$ (MeV)
 $\Gamma = 5.0$ (MeV).

The Ml and E2 transitions were also included with the assumed strengths Ml/El = 0.1 at $E_{\gamma} = 7$ MeV and E2/El = 0.01 for all gamma-ray energies. The M_l strength was assumed to be proportional to E_{γ}^3 .

2.5 (n,d), (n,t), AND $(n,^3He)$ REACTIONS

The TNG code is not capable of calculating the (n,d), (n,t), and (n,d) cross sections. In the present work, these cross sections were determined from the calculated (n,p) and (n,α) cross sections by shifting the threshold energies. The absolute cross sections were obtained so that the calculated results were consistent with measured data. The experimental data used in normalization are as follows:

$$(n,d) + (n,np) + (n,pn),$$
 12 ± 3 mb at 14.7 MeV, Qaim¹⁷ 0.0398 mb at 14 MeV, Qaim and Stöcklin¹⁸ $(n,^3\text{He}),$ 0.006 mb at 14.5 MeV, Qaim et al.¹⁹

In deriving the (n,d) cross section, the contributions of the (n,np) and (n,pn) reactions were estimated from the TNG calculation.

3. CALCULATED RESULTS

The calculated $(n,n'\gamma)$ cross sections are shown in Figs. 2-7, compared with two sets of measurements. It is found that the present calculation is almost consistent with the experimental data. The inelastic scattering cross sections for the low-lying levels of 53 Cr are shown in Figs. 8-13, where comparisons are made with measurements 20,22 and the 53 Cr data of JENDL-2. At higher energies JENDL-2 gives smaller cross sections than our calculations since the precompound and direct-interaction processes were neglected in JENDL-2.

No experimental data are available on the 53 Cr(n,2n) reaction cross section. As seen in Fig. 14, the present result is 20 to 30% smaller than JENDL-2 in the energy range from 13 to 20 MeV. The (n,2n) cross sections of JENDL-2 were calculated with the GROGI code²⁴ and adjusted to be consistent with experimental data on natural chromium.

The computed proton-production cross sections are illustrated in Fig. 15 compared with experimental data²⁵⁻³⁰ and JENDL-2. The calculated (n,p) cross section reproduces the measurements very well, whereas JENDL-2 is inconsistent with the experimental data of Smith et al.²⁷ for $E_n < 9.4$ MeV.

The (n,α) and $(n,n\alpha)$ cross sections are shown in Fig. 16. In JENDL-2, the calculated (n,α) cross section was normalized to the experimental datum of Dolja et al.³¹ The ⁵³Cr $(n,n\alpha)$ cross section (MT=22) is not included in JENDL-2.

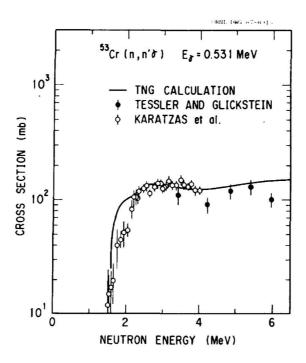


Fig. 2. Gamma-ray production cross sections for the transition from the 1.537-MeV state to the 1.006-MeV state in 53 Cr.

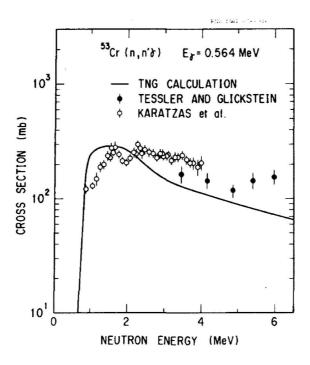


Fig. 3. Gamma-ray production cross sections for the transition from the 0.564-MeV state to the ground state in 53 Cr.

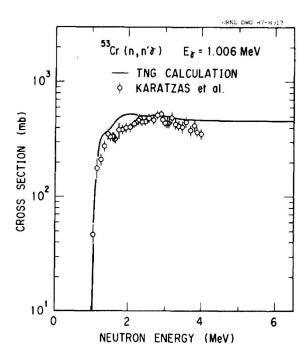


Fig. 4. Gamma-ray production cross sections for the transition from the 1.006-MeV state to the ground state in ⁵³Cr.

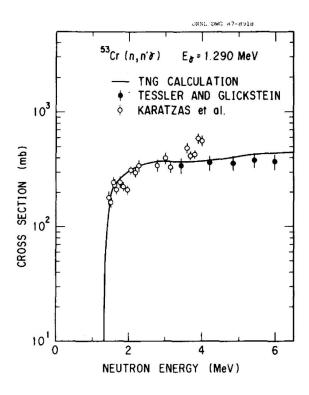


Fig. 5. Gamma-ray production cross sections for the transition from the 1.290-MeV state to the ground state in 53 Cr.

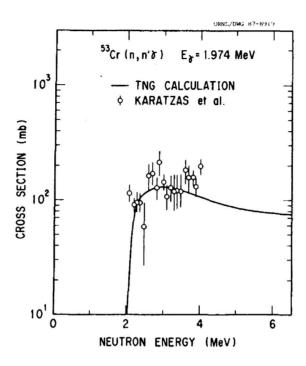


Fig. 6. Gamma-ray production cross sections for the transition from the 1.974-MeV state to the ground state in 53 Cr.

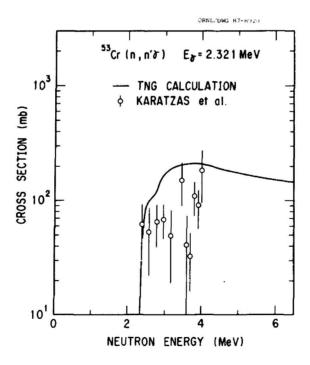


Fig. 7. Gamma-ray production cross sections for the transition from the 2.321-MeV state to the ground state in 53 Cr.

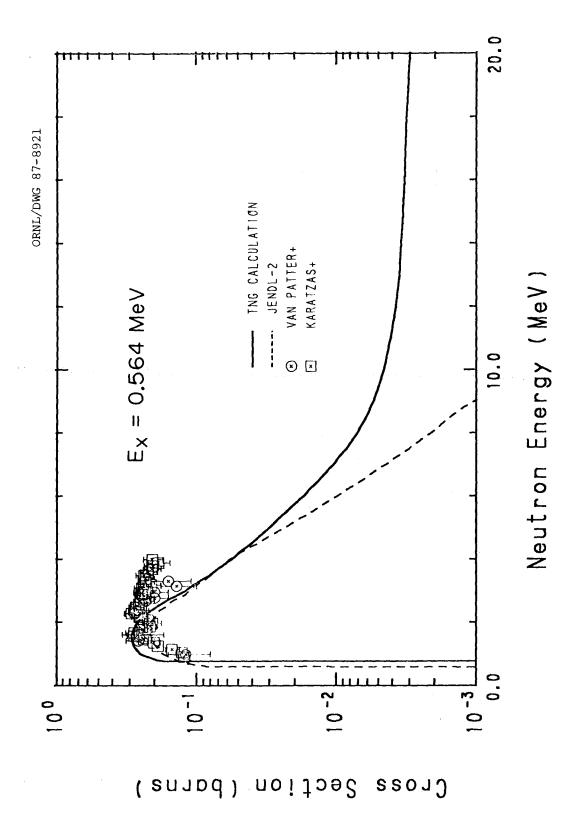


Fig. 8. Inelastic scattering cross sections for the 0.564-MeV state.

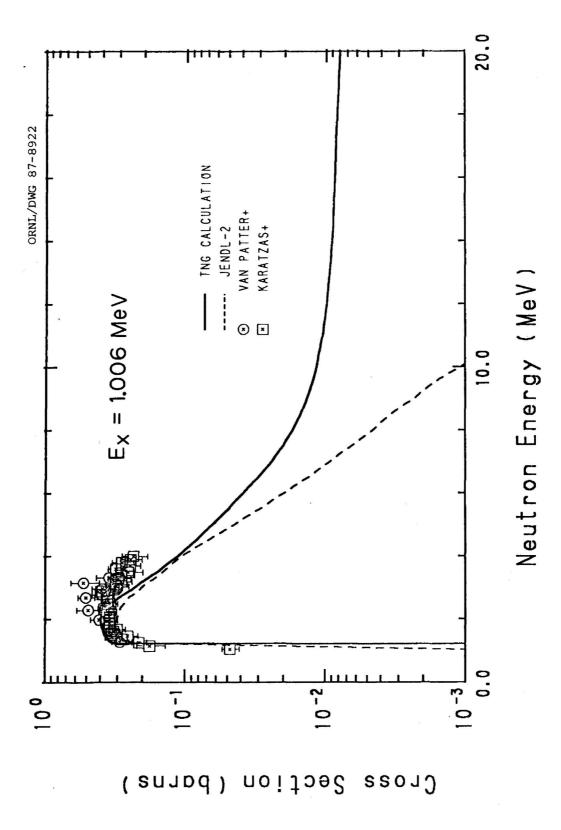


Fig. 9. Inelastic scattering cross sections for the 1.006-MeV state.

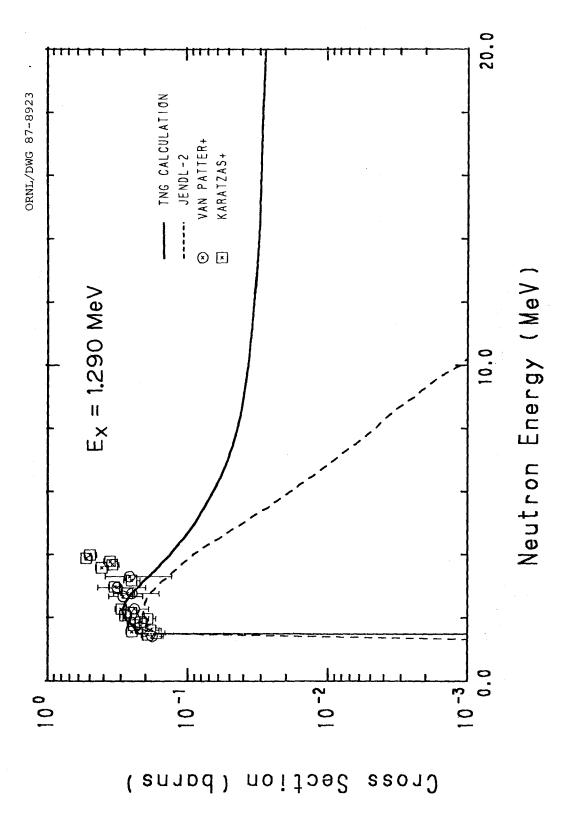


Fig. 10. Inelastic scattering cross sections for the 1.290-MeV state.

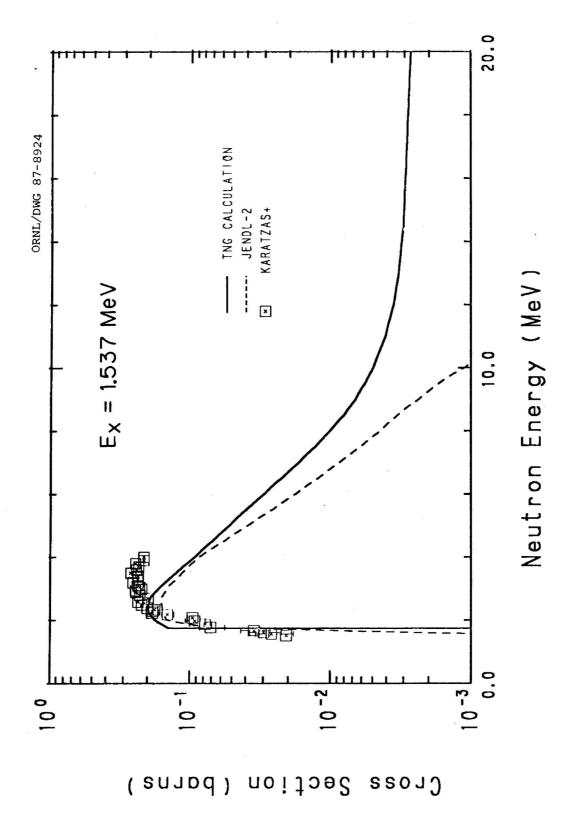


Fig. 11. Inelastic scattering cross sections for the 1.537-MeV state.

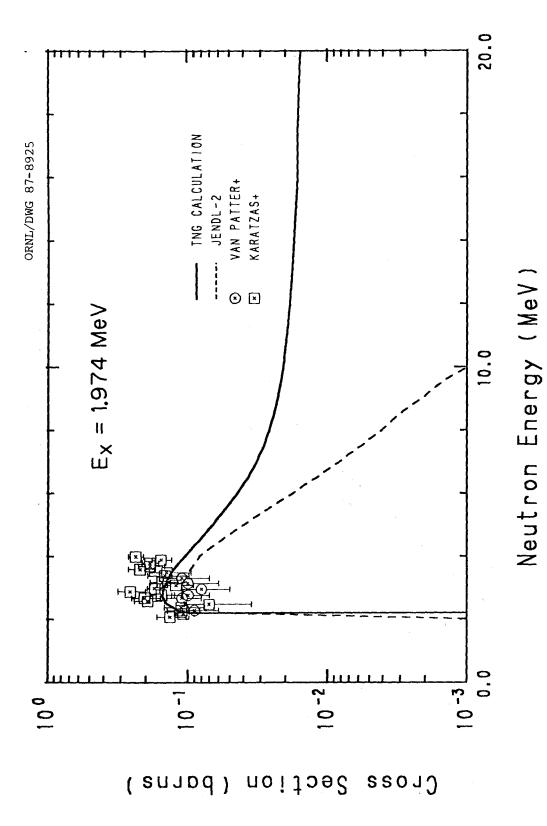


Fig. 12. Inclastic scattering cross sections for the 1.974-MeV state.

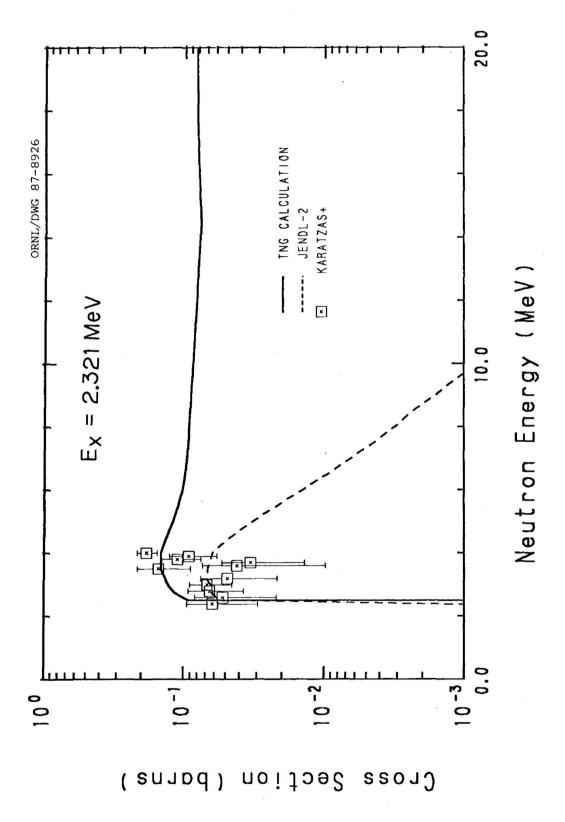


Fig. 13. Inelastic scattering cross sections for the 2.321-MeV state.

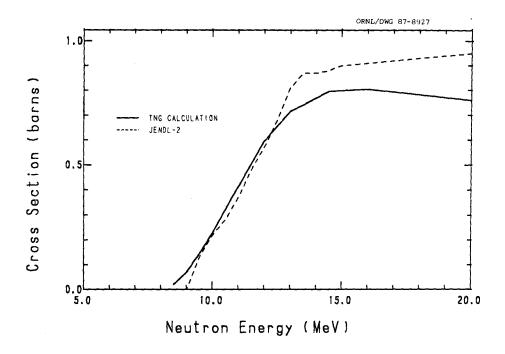


Fig. 14. (n,2n) reaction cross sections.

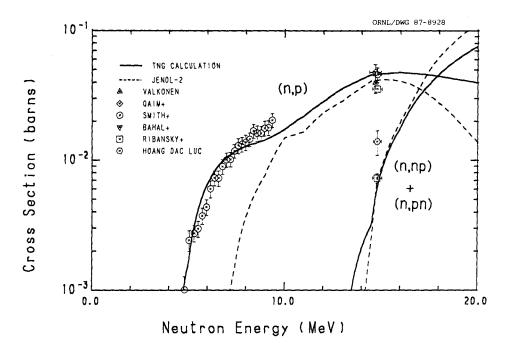


Fig. 15. Proton-production cross sections.

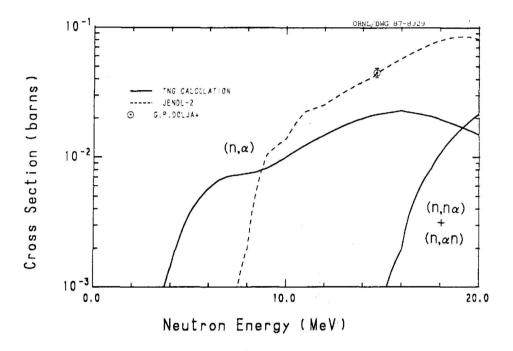


Fig. 16. Alpha-particle production cross sections. The JENDL-3 does not include the $(n,n\alpha)$ + $(n,\alpha n)$ component.

The capture cross section was calculated from 10 keV to 20 MeV, as shown in Fig. 17. The present result lies among the experimental data points³²⁻³⁵ below 100 keV. An enhancement above 10 MeV comes from the precompound mode. Details of the precompound capture reaction are given in Ref. 36.

Shown in Fig. 18 are the (n,d), (n,t), and $(n,{}^{3}\text{He})$ cross sections that were obtained by the method described in the previous chapter. These reaction data are not included in JENDL-2.

The spectra of emitted particles and gamma rays at an incident energy of 14.5 MeV are illustrated in Figs. 19-22. For the neutron spectrum in Fig. 19, the peak at 13 MeV is due to the direct-interaction process. Angular distributions of continuum neutrons are shown in Fig. 23. A remarkable forward peaking is seen at higher outgoing energies where the precompound reaction is predominant.

4. SUMMARY

Neutron cross sections of ⁵³Cr have been calculated in the energy range of 1 to 20 MeV. The calculations were performed using the multistep statistical model code TNG.¹ Input parameters to TNG were chosen to be consistent with those in the ⁵²Cr evaluation.⁴ The resulting cross sections are consistent with available experimental data although measurements on ⁵³Cr are very scarce.

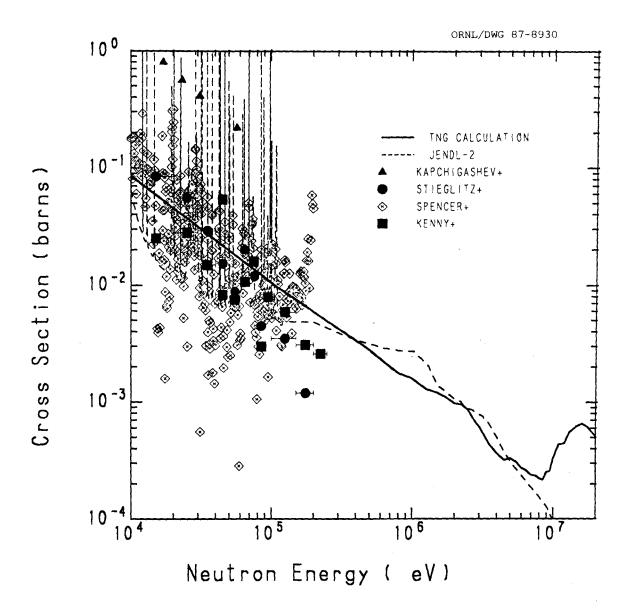


Fig. 17. Radiative capture cross sections.

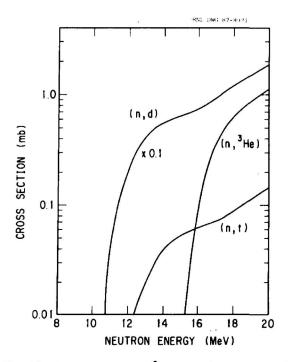


Fig. 18. (n,d), (n,t), and $(n,{}^{3}\text{He})$ reaction cross sections.

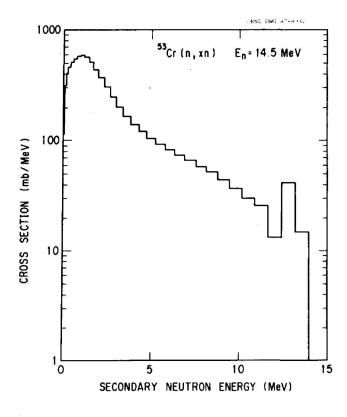


Fig. 19. Neutron emission spectrum at an incident energy of 14.5 MeV.

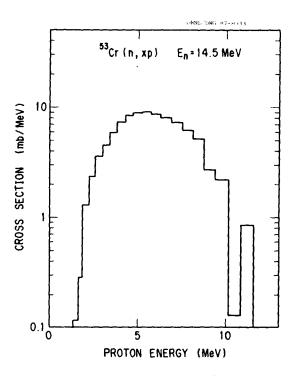


Fig. 20. Proton emission spectrum at an incident energy of 14.5 MeV.

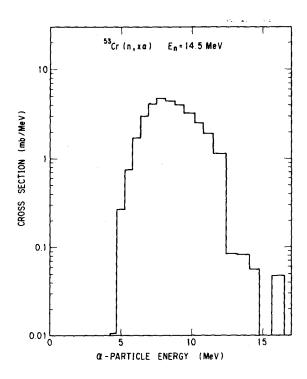


Fig. 21. Alpha-particle emission spectrum at an incident energy of 14.5 MeV.

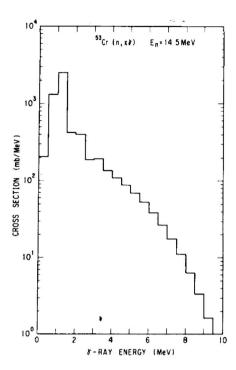


Fig. 22. Gamma-ray emission spectrum at an incident energy of 14.5 MeV.

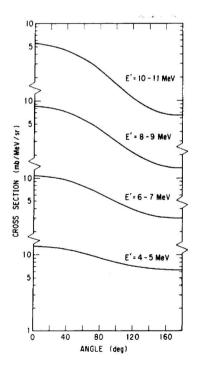


Fig. 23. Calculated angular distributions of inelastically scattered neutrons from the 53 Cr(n,n') reaction at 14.5 MeV. E' stands for the outgoing energy.

ACKNOWLEDGEMENTS

One of the authors (K. Shibata) wishes to thank J. K. Dickens, C. Y. Fu, D. M. Hetrick, D. C. Larson, and R. W. Peelle of the Oak Ridge National Laboratory for their hospitality during the course of this work.

REFERENCES

- 1. C. Y. Fu, A Consistent Nuclear Model for Compound and Precompound Reactions with Conservation of Angular Momentum, ORNL/TM-7042 (1980). Also see Nucl. Sci. Eng. 86, 344 (1984), Nucl. Sci. Eng. 92, 440 (1986), and Ref. 36 below for revisions to the TNG code.
- 2. P. D. Kunz, "Distorted Wave Code DWUCK 72," University of Colorado, unpublished (1972).
- 3. C. M. Lederer and V. S. Shirley, Table of Isotopes, 7th ed., John Wiley and Sons, Inc., 1978.
- 4. D. M. Hetrick, C. Y. Fu, and D. C. Larson, "Calculated Neutron-Induced Cross Sections for ^{63,65}Cu, ^{58,60}Ni and ⁵²Cr from 1 to 20 MeV and Comparisons with Experiments," p. 1197 in *Proc. Int. Conf. on Nuclear Data for Basic and Applied Science, Santa Fe, 1985*, Gordon and Breach Science, 1986.
- D. L. Watson, M. A. Abouzeid, H. T. Fortune, L. C. Bland, and J. B. McGrory, Nucl. Phys. A406, 291 (1983).
- 6. J. F. Mateja, L. R. Medsker, C. P. Browne, J. D. Zumbro, H. T. Fortune, R. Middleton, and J. B. McGrory, Phys. Rev. C23, 2435 (1981).
- 7. ⁵⁴Cr: H. Verheul and R. L. Auble, *Nuclear Data Sheets* **23**, 455 (1978); ⁵³Cr and ⁵³V: R. L. Auble, *Nuclear Data Sheets* **21**, 323 (1977); ⁵²Cr and ⁵²V: J. R. Beene, *Nuclear Data Sheets* **25**, 235 (1978); ⁵⁰Ti: R. L. Auble, *Nuclear Data Sheets* **19**, 291 (1976); ⁴⁹Ti: M. L. Halbert, *Nuclear Data Sheets* **24**, 175 (1978).
- 8. A. Gilbert and A. G. W. Cameron, Can. J. Phys. 43, 1446 (1965).
- 9. S. F. Mughabghab, M. Divadeenam, and N. E. Holden, Neutron Cross Sections, Vol. 1, Academic Press, 1981.
- 10. U. Facchini and E. Saetta-Menichella, Energ. Nucl. 15, 54 (1968).
- 11. D. Wilmore and P. E. Hodgson, Nucl. Phys. 55, 673 (1964).
- 12. F. D. Becchetti, Jr. and G. W. Greenlees, Phys. Rev. 182, 1190 (1969).
- 13. J. R. Huizenga and G. J. Igo, Nucl. Phys. 29, 462 (1962).
- 14. A. L. McCarthy and G. M. Crawley, Phys. Rev. 150, 935 (1966).
- 15. Yan Yiming, C. E. Brient, R. W. Finlay, G. Randers-Pehrson, A. Marcinkowski, R. C. Tailor, and J. Rapaport, *Nucl. Phys.* A390, 449 (1982).
- 16. E. G. Fuller and E. Hayward, *Nuclear Reactions*, Vol. 2, ed. P. M. Endt and P. B. Smith, North-Holland Publishing Co., p. 113 (1962).
- 17. S. M. Qaim, Nucl. Phys. A382, 255 (1982).
- 18. S. M. Qaim and G. Stöcklin, Nucl. Phys. A257, 233 (1976).

- 19. S. M. Qaim, S. Khatun, and R. Wölfle, Proc. Symp. Neutron Cross-Sections from 10 to 50 MeV, BNL-NCS-51245, p. 539 (1980).
- P. T. Karatzas, G. P. Couchell, B. K. Barnes, L. E. Beghian, P. Harihar, A. Mittler, D. J. Pullen, E. Sheldon, and N. B. Sullivan, Nucl. Sci. Eng. 67, 34 (1978).
- 21. G. Tessler and S. S. Glickstein, Proc. Int. Conf. Nuclear Cross Sections and Technology, Washington, D.C., 1975, p. 934 (1975).
- 22. D. M. Van Patter, N. Nath, S. M. Shafroth, S. S. Malik, and M. A. Rothman, *Phys. Rev.* 128, 1246 (1962).
- 23. T. Nakagawa, Summary of JENDL-2 General Purpose File, JAERI-M 84-103 (1984).
- 24. J. Gilat, GROGI2-A Nuclear Evaporation Computer Code Description and User's Manual, BNL 50246 (T-580) (1970).
- 25. M. Valkonen, "Studies of 14 MeV Neutron Activation Cross Sections with Special Reference to the Capture Reaction," taken from EXFOR (1976).
- 26. S. M. Qaim and N. I. Molla, Nucl. Phys. A283, 269 (1977).
- 27. D. L. Smith, J. W. Meadows, and F. F. Porta, Nucl. Sci. Eng. 78, 420 (1981).
- 28. B. M. Bahal and R. Pepelnik, Cross Section Measurements of Cr, Mn, Fe, Co, Ni for an Accurate Determination of these Elements in Natural and Synthetic Samples Using a 14 MeV Neutron Generator, GKSS-84-E (1984).
- 29. I. Ribansky, "Neutron Activation Cross-Sections for Cr Isotopes at 14.8 MeV Neutron Energy," taken from EXFOR (1985).
- 30. Hoang Dac Luc, "Measurement of the (n,p) and (n,np) Cross Sections on Cr Isotopes, taken from EXFOR (1985).
- 31. G. P. Dolja, V. P. Bozhko, V. JA. Golovnja, A. P. Kljucharev, and A. I. Tutubalin, "Differential and Integral Cross-Sections of (n,α) Reactions at 14.7 MeV Neutron Energy on 50,52,53,54 Cr Nuclei," *Proc. 2nd National Soviet Conf. on Neutron Physics, Kiev, 1973*, 3, 131 (1974).
- 32. S. P. Kapchigashev and JU. P. Popov, Atomnaja Energija 16, 256 (1964).
- 33. R. G. Stieglitz, R. W. Hockenbury, and R. C. Block, Nucl. Phys. A163, 592 (1971).
- 34. R. R. Spencer and H. Beer, Capture Cross Section Measurements on Reactor Structural Materials with a Large Liquid Scintillator Detector, KFK-2046 (1974).
- 35. M. J. Kenny, B. J. Allen, A. R. de L. Musgrove, R. L. Macklin, and J. Halperin, *Neutron Capture by the Chromium Isotopes*, AAEC/E-400 (1977).
- 36. K. Shibata and C. Y. Fu, Recent Improvements of the TNG Statistical Model Code, ORNL/TM-10093 (1986).

ORNL/TM-10381 ENDF-345

INTERNAL DISTRIBUTION

- 1. R. G. Alsmiller, Jr.
- 2. H. P. Carter/G. E. Whitesides/ CS X-10 library
- 3. J. K. Dickens
- 4-8. C. Y. Fu
 - 9. T. A. Gabriel
- 10-14. D. M. Hetrick
- 15. J. T. Holdeman
- 16-20. D. C. Larson
- 21. N. M. Larson
- 22. F. C. Maienschein
- 23. B. F. Maskewitz
- 24. B. D. Murphy
- 25. M. R. Patterson
- 26. R. W. Peelle
- 27. F. G. Perey

- 28. R. W. Roussin
- 29. R. T. Santoro
- 30. R. R. Spencer
- 31. P. W. Dickson, Jr. (consultant)
- 32. G. H. Golub (consultant)
- 33. R. M. Haralick (consultant)
- 34. D. Steiner (consultant)
- 35. Central Research Library
- 36. Document Reference Section
- 37. K-25 Plant Library
- 38. Laboratory Records
- 39. Laboratory Records RC
- 40. ORNL Patent Section
- 41. EPMD Reports Office

EXTERNAL DISTRIBUTION

- 42. E. D. Arthur, T-2, MS-243, Los Alamos National Laboratory, P. O. Box 1663, Los Alamos, NM 87545.
- 43. S. E. Berk, G234, Division of Development and Technology, Office of Fusion Energy, U.S. Department of Energy, Washington, DC 20545
- 44. P. Rose, Building 197D, National Nuclear Data Center, Brookhaven National Laboratory, Upton, NY 11973.
- 45. Chief, Mathematics and Geoscience Branch, U.S. Department of Energy, Washington, DC 20545.
- Herbert Goldstein, 211 Mudd Columbia University, 520 West 120th St., New York, NY 10027.
- 47. Robert MacFarlane, T-2, MS-243, Los Alamos National Laboratory, P. O. Box 1663, Los Alamos, NM 87545.
- 48. F. M. Mann, W/A-4, Westinghouse Hanford, P. O. Box 1970, Richland, WA 99352.
- 49. G. L. Morgan, Los Alamos National Laboratory, P. O. Box 1663, Group P-15, MS D406, Los Alamos, NM 87545.
- 50. J. N. Rogers, Division 8324, Sandia Laboratories, Livermore, CA 94550.
- 51. R. E. Schenter, Westinghouse Hanford, P. O. Box 1970, Richland, WA 99352.
- D. L. Smith, Building 314, Applied Physics Division, Argonne National Laboratory, 9700 South Cass Avenue, Argonne, IL 60439.

- 53-57. K. Shibata, Nuclear Data Center, Japan Atomic Energy Research Institute, Toaki Research Establishment, Tokai-Mura, Naka-Gun, Ibaraki-Ken, 319-11, Japan.
 - 58. S. L. Whetstone, Division of Nuclear Sciences, Office of Basic Energy Sciences, U.S. Department of Energy, Washington, DC 20545.
 - 59. P. G. Young, T-2, MS-243, Los Alamos National Laboratory, P. O. Box 1663, Los Alamos, NM 87545.
 - 60. Office of Assistant Manager for Energy Research and Development, U.S. Department of Energy, Oak Ridge Operations, Oak Ridge, TN 37831.
- 61-185. April Donegain, National Nuclear Data Center, ENDF, Brookhaven National Laboratory, Upton, NY 11973.
- 186-215. Technical Information Center, Oak Ridge, TN 37831.